O. Ahumada Arredondo





EPICONDYLITIS - A SOLUTION WITH **COLLAGEN MEDICAL DEVICES**

HOW TO VALIDATE COLLAGEN MDs AS A THERAPEUTIC OPTION

- THE KEY IS AN EFFICIENT IMAGING AND CLINICAL DIAGNOSTIC; OTHERWISE YOU DISCREDIT THE VALUE OF THERAPY AND YOURSELF
- THERE IS NO MAGICAL HEALING THERAPY
- SCIENTIFIC STUDIES TO PROVE THE USEFULNESS OF THE COLLAGEN MDs TO THE MEDICAL COMMUNITY

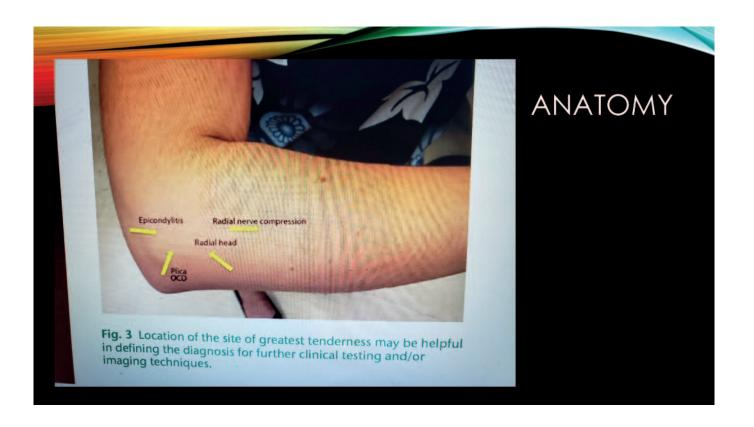
HOW TO VALIDATE COLLAGEN MDs AS A THERAPEUTIC OPTION • THE INFILTRATION TECHNIQUE IS LEARNED EASILY, IT IS EASILY REPRODUCED WITHOUT COMPLICATIONS IF YOU KNOW SUPERFICIAL AND DEEP ANATOMY

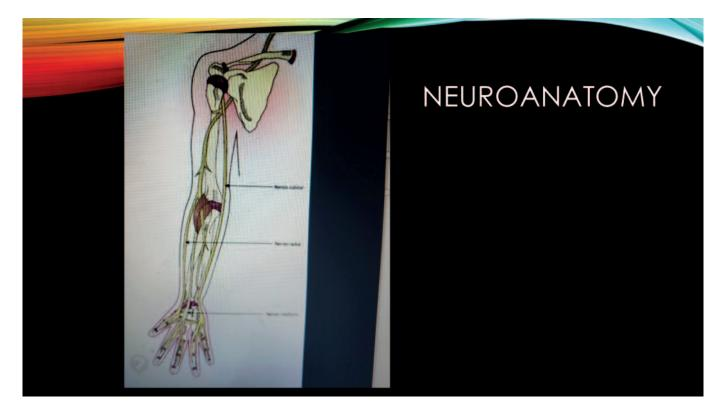
EPICONDYLITIS, WHAT'S ON

- IT IS FREQUENTLY ASKED BY PATIENTS
- IT IS RECORRENT
- SELF LIMITED IN 12 OR MORE MONTHS
- 20% OF EPICONDYLITIS ARE SECONDARY
- IT IS OPERATED IN NO MORE THAN 5% OF THE CASES
- TOO MANY TREATMENTS EXIST; IT IS A PROBLEM THAT DOES NOT KILL BUT IT IS EXTREMELY ANNOYING

LET'S THINK

- THE ELBOW IS A BIOMECHANICAL POINT OF STRESS OF THE UPPER LIMB
- IF WE CONSIDER IT AS A LEVER, IT RECEIVES STRENGTH FROM ITS TWO
 OPPOSITE EXTREMES AND IT MUST REGULATE AND DISPERSE IT FOR THE
 CORRECT BALANCE OF THE FUNCTION TO BE PERFORMED





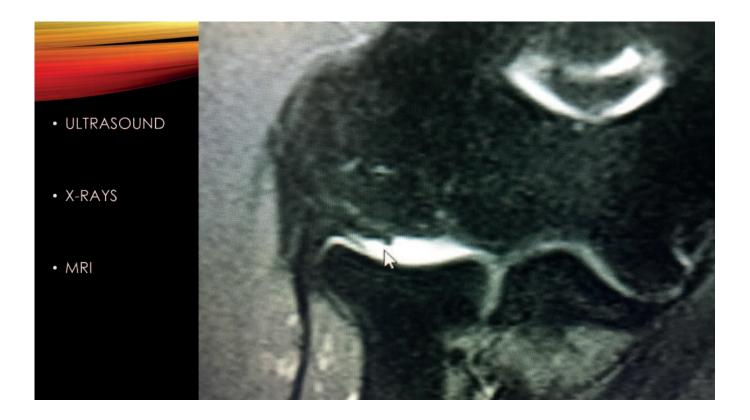
PRIMARY EPICONDYLITIS

TENDINOSIS

MUSCLE TEARING

SECONDARY EPICONDYLITIS

- SD RADIAL NERVE TUNNEL
- SD ULNAR NERVE TUNNEL
- THESE ARE THE KEYS
- JOINT DAMAGE, OSTEOCHONDRITIS, ARTHRITIS
- SWELLING
- THE PRESENCE OF DEGENERATIVE TISSUE IN THE RADIOCAPITELLAR JOINT



WHY SO MANY RECURRENT CASES FOR SOMETHING SO LOCAL AND SIMPLE?

- MANY THERAPIES BUT TOO MANY FAILURES
- POOR DIAGNOSIS
- POOR STUDY OF THE DISEASE
- BIO-PSYCHO-SOCIAL RELATIONS

WHY COLLAGEN MDs?

- MHA NO15
- IT IS SIMPLE
- BIOLOGICAL
- GOOD PRICE/QUALITY RATIO

COLLAGEN MDs

- SO FAR NO COMPLICATION AFTER 5 YEARS OF USE
- IT WORKS, IT REORGANIZES AND REGENERATES COLLAGEN: IT HAS A STRONG SCIENTIFIC SUPPORT
- THE KEY IS TO HAVE CONCISE CLINICAL EVALUATIONS, GOOD PATIENTS AND TO DO A GOOD FOLLOW-UP
- WITH TRUST YOU GET A BIGGER SCIENTIFIC FOUNDATION AND THE WELL-BEING OF YOUR PATIENTS

RESULTS OF PARTIAL FOLLOW-UPS

- ACTIVE PATIENTS
- DISCARDING OF PREVIOUS INEFFECTIVE TREATMENT
- MOST PEOPLE CHOOSE TO DO AN ULTRASOUND
- 98% RECOVERY RATE WHEN ADMINISTERING BETWEEN 4 AND 6 DOSAGES

PARTIAL RESULTS

- 15 PATIENTS TREATED FOR EPICONDYLITIS
- MOST PATIENTS ARE POLICEMEN
- 5 CIVILIANS
- 2 SPORTSPEOPLE

EPICONDYLITIS

- 90% HEALED AFTER 2 MONTHS AND 6 SHOTS IN SIX MEETINGS
- INFILTRATIONS ACCORDING TO THE DIAGNOSE, PURE OR WITH DEGENERATIVE TISSUE INSIDE THE JOINT
- I PREFER THE USAGE OF MD-TISSUE



COLLAGEN MDs

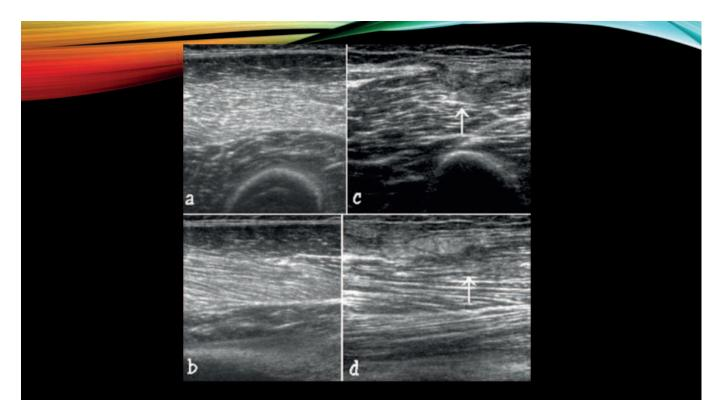
I HAVE TREATED:

- ARTHRITIS
- TEARINGS
- TENDINITIS
- SPRAINS
- CARPAL TUNNEL SYNDROME
- TENOSYNOVITIS OF QUERVAIN
- SYNOVIAL CYSTS
- SCARS









BIBLIOGRAPHY

- BONE JOINT J 2013;95-B:1158-64
- EFORT OPEN REV 2016; 1:391-397

Paper presented at the 2nd INTERNATIONAL CONGRESS

"COLLAGEN IN THE PATHOLOGIES OF THE MUSCULO-SKELETAL APPARATUS

- Painful diseases of Joint & Muscle System. Important contribution of Collagen Medical Devices"

Milan, 16th November 2019

author

Oscar Ahumada Arredondo, MD

University of Chile
 Hospital de Carabineros
 Santiago, Chile